PH1214-220M

Radar Pulsed Power Transistor 220W, 1.2-1.4 GHz, 150µs Pulse, 10% Duty

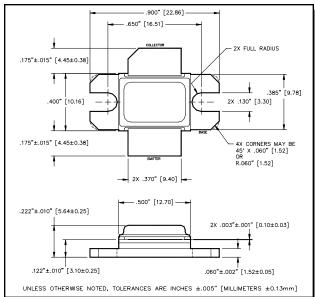
Features

- NPN silicon microwave power transistors
- Common base configuration
- Broadband Class C operation
- High efficiency inter-digitized geometry
- Diffused emitter ballasting resistors
- Gold metallization system
- · Internal input and output impedance matching
- Hermetic metal/ceramic package
- RoHS compliant



M/A-COM Products Released, 30 May 07

Outline Drawing



Absolute Maximum Ratings at 25°C

Parameter	Symbol	Rating	Units
Collector-Emitter Voltage	V _{CES}	70	V
Emitter-Base Voltage	V _{EBO}	3.0	V
Collector Current (Peak)	Ι _C	21	А
Power Dissipation @ +25°C	P _{TOT}	700	W
Storage Temperature	T _{STG}	-65 to +200	°C
Junction Temperature	TJ	200	°C

Electrical Specifications: T_c = 25 ± 5°C (Room Ambient)

Parameter	Test Conditions	Frequency	Symbol	Min	Мах	Units
Collector-Emitter Breakdown Voltage	I _C = 100mA		BV _{CES}	70	-	V
Collector-Emitter Leakage Current	V _{CE} = 40V		I _{CES}	-	10	mA
Thermal Resistance	Vcc = 40V, Pin = 40W	F = 1.2, 1.3, 1.4 GHz	R _{TH(JC)}	-	0.25	°C/W
Output Power	Vcc = 40V, Pin = 40W	F = 1.2, 1.3, 1.4 GHz	P _{OUT}	220	-	W
Power Gain	Vcc = 40V, Pin = 40W	F = 1.2, 1.3, 1.4 GHz	G _P	7.4	-	dB
Collector Efficiency	Vcc = 40V, Pin = 40W	F = 1.2, 1.3, 1.4 GHz	η _c	50	-	%
Input Return Loss	Vcc = 40V, Pin = 40W	F = 1.2, 1.3, 1.4 GHz	RL	-	-9	dB
Pulse Droop	Vcc = 40V, Pin = 40W	F = 1.2, 1.3, 1.4 GHz	Droop	-	0.8	dB
Load Mismatch Tolerance	Vcc = 40V, Pin = 40W	F = 1.2, 1.3, 1.4 GHz	VSWR-T	-	3:1	-
Load Mismatch Stability	Vcc = 40V, Pin = 40W	F = 1.2, 1.3, 1.4 GHz	VSWR-S	-	1.5:1	-

ADVANCED: Data Sheets contain information regarding a product M/A-COM Technology Solutions is considering for development. Performance is based on target specifications, simulated results, and/or prototype measurements. Commitment to develop is not guaranteed. PRELIMINARY: Data Sheets contain information regarding a product M/A-COM Technology • North America Tel: 800.366.2266 / Fax: 978.366.2266

- Europe Tel: 44.1908.574.200 / Fax: 44.1908.574.300
- Asia/Pacific Tel: 81.44.844.8296 / Fax: 81.44.844.8298
 Visit www.macomtech.com for additional data sheets and product information.

PRELIMINARY: Data Sheets contain information regarding a product WA-COM Technology Solutions has under development. Performance is based on engineering tests. Specifications are typical. Mechanical outline has been fixed. Engineering samples and/or test data may be available. Commitment to produce in volume is not guaranteed.

M/A-COM Technology Solutions Inc. and its affiliates reserve the right to make changes to the product(s) or information contained herein without notice.



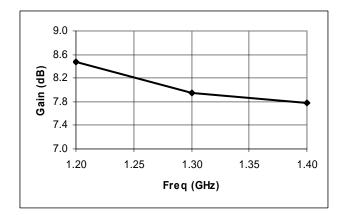
M/A-COM Products Released, 30 May 07

Radar Pulsed Power Transistor
220W, 1.2-1.4 GHz, 150 μs Pulse, 10% Duty

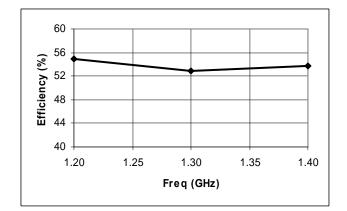
Typical RF Performance

Freq. (GHz)	Pin (W)	Pout (W)	Gain (dB)	lc (A)	Eff (%)	Droop (dB)	RL (dB)	VSWR-S (1.5:1)	VSWR-T (3:1)
1.2	40	281	8.47	12.8	54.8	0.34	-16.7	S	Р
1.3	40	250	7.95	11.8	53.0	0.22	-16.8	S	Р
1.4	40	240	7.78	11.2	53.7	0.24	-15.4	S	Р

Gain vs. Frequency



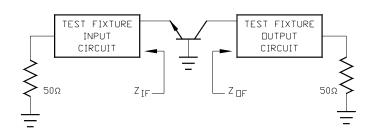
Collector Efficiency vs. Frequency



RF Test Fixture Impedance

2

F (GHz)	Z _{IF} (Ω)	Z _{OF} (Ω)		
1.2	3.3 - j2.7	2.0 - j1.5		
1.3	3.4 - j2.1	1.9 - j1.6		
1.4	3.6 - j1.3	1.7 - j1.4		



ADVANCED: Data Sheets contain information regarding a product M/A-COM Technology Solutions is considering for development. Performance is based on target specifications, simulated results, and/or prototype measurements. Commitment to develop is not guaranteed. PRELIMINARY: Data Sheets contain information regarding a product M/A-COM Technology

- North America Tel: 800.366.2266 / Fax: 978.366.2266
- Europe Tel: 44.1908.574.200 / Fax: 44.1908.574.300
- Asia/Pacific Tel: 81.44.844.8296 / Fax: 81.44.844.8298
 Visit www.macomtech.com for additional data sheets and product information.

Solutions has under development. Performance is based on engineering tests. Specifications are typical. Mechanical outline has been fixed. Engineering samples and/or test data may be available. Commitment to produce in volume is not guaranteed.

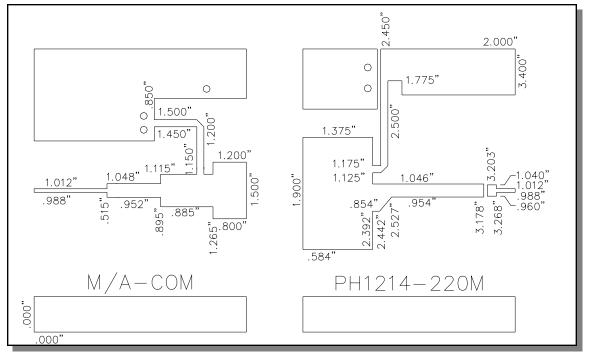
M/A-COM Technology Solutions Inc. and its affiliates reserve the right to make changes to the product(s) or information contained herein without notice.



Radar Pulsed Power Transistor 220W, 1.2-1.4 GHz, 150µs Pulse, 10% Duty

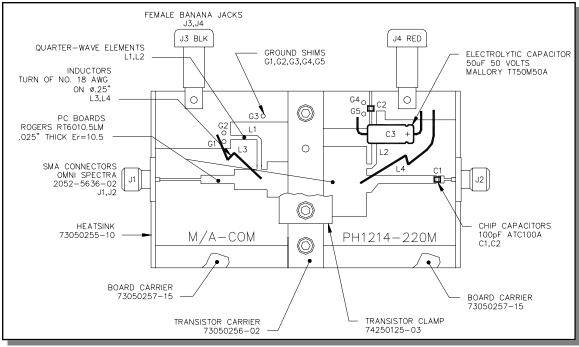
M/A-COM Products Released, 30 May 07

Test Fixture Circuit Dimensions



Test Fixture Assembly

3



ADVANCED: Data Sheets contain information regarding a product M/A-COM Technology Solutions is considering for development. Performance is based on target specifications, simulated results, and/or prototype measurements. Commitment to develop is not guaranteed. PRELIMINARY: Data Sheets contain information regarding a product M/A-COM Technology

Solutions has under development. Performance is based on engineering tests. Specifications are typical. Mechanical outline has been fixed. Engineering samples and/or test data may be available. Commitment to produce in volume is not guaranteed.

- North America Tel: 800.366.2266 / Fax: 978.366.2266
- Europe Tel: 44.1908.574.200 / Fax: 44.1908.574.300
- Asia/Pacific Tel: 81.44.844.8296 / Fax: 81.44.844.8298
 Visit www.macomtech.com for additional data sheets and product information.

M/A-COM Technology Solutions Inc. and its affiliates reserve the right to make changes to the product(s) or information contained herein without notice.